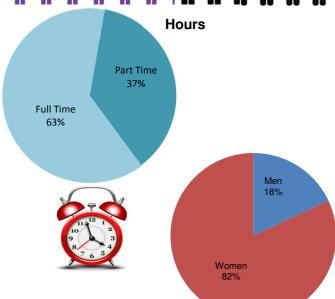
THIS IS WHO WE ARE

Council Workforce: 64% Females 36% Males Wirral Population: 51% Females 49% Males



Council Workforce Band A to PO14 £15,487 to £42,957

34% Male

66% **Female**

Manager / Senior Manager EPO1 to EPO25 £41,139 - £64.783

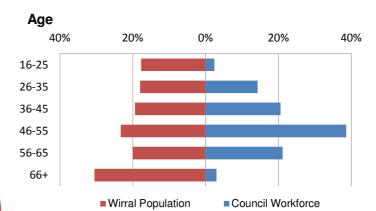
44% Male

56% **Female**

Chief Officers AD2 - Chief Officer £68,690 to £178,518

52% Male

48% **Female**





Council Workforce

• BME 2.3% White 86.8%

10.8% Unknown

Wirral Population

• BMF 4.0% White 94.7%

• Unknown 1.3%

Council Workforce

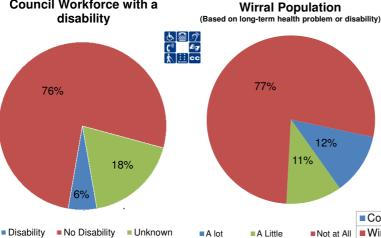
Heterosexual 59.57% LGB 1.4% Unknown 38.68%

UK Population

Heterosexual 93.7% LGB 1.7% Unknown 4.6%

The North West region has the second highest population rate in the country for people who identify as gay or lesbian and bisexual

Council Workforce with a



Religion or Belief

